

























PestSmart Connect

RabbitScan

Website: www.pestsmart.org.au/

This publication is licensed under a Creative Commons Attribution 3.0 Australia licence, except for photographic and graphical images contained within it. Photographs and other graphical material must not be acquired, stored, copied, displayed and printed or otherwise reproduced — including by electronic means — for any purpose unless prior written permission has been obtained from the copyright owner. Copyright of photographs and other graphical material is variously owned by Invasive Animals Ltd, individuals and corporate entities. For further details, please contact the Communications Manager, Invasive Animals Ltd.

The Creative Commons Attribution 3.0 Australia licence allows you to copy, distribute, transmit and adapt material in this publication, subject to the exception for photographic and other graphic material set out above, and provided you attribute the work as shown below. The licence does not transfer ownership of the copyright.

A summary of the licence terms is at: creativecommons.org/licenses/by/3.0/au/deed.en

© Invasive Animals Ltd

**Citation:** Wishart J and Cox T (2016). Rollout of RHDV1 K5 in Australia: information guide. PestSmart Toolkit publication. Invasive Animals Cooperative Research Centre, Canberra, ACT

ISBN 978-0-9943800-7-4 Print ISBN 978-0-9943800-6-7 Web **Published by:** Invasive Animals Cooperative Research Centre

**Disclaimer:** The information contained in this publication has been prepared with care and is based on knowledge and understanding at the time of writing (February 2016). Some of the information in this document is provided by third parties, and all information is provided "as is", without warranty of any kind, to the extent permitted by law. After publication, circumstances may change and before elying on this information the user needs to take care to update as necessary.

NO PRODUCT PREFERENCES: The product trade names in this publication are supplied on the understanding that no preference between equivalent products is intended and that the inclusion of a product name does not imply endorsement over any equivalent product from another manufacturer.

ALWAYS READ THE LABEL: Users of agricultural or veterinary chemical products must always read the label and any permit, before using a product, and must strictly comply with the directions on the label and the conditions of any permit. Users are not absolved from compliance with the directions on the label or the conditions of the permit by reason of any statement made or not made in this publication.

Cover image: Rebecca Zanker.



# Rollout of RHDV1 K5 in Australia: Information guide

Jason Wishart and Tarnya Cox


An Invasive Animals Cooperative Research Centre Project

The 'RHD Boost' research initiative has been delivered through the Invasive Animals CRC, with major financial and in kind resources provided by the Australian government, State governments, and industry and non-government organisations. The partners in this national collaborative project include:

- Australian Government Department of Agriculture and Water Resources
- · NSW Department of Primary Industries
- Victoria Department of Economic Development, Jobs, Transport and Resources
- · Department of Primary Industries and Regions South Australia
- · Australian Wool Innovation
- · Meat and Livestock Australia
- · Foundation for Rabbit Free Australia
- Department of Agriculture and Food Western Australia
- · University of Adelaide
- Department of Agriculture and Food Queensland
- · ACT Government Environment and Planning
- · ACT Government Territory and Municipal Services
- · Parks Victoria
- CSIRO

#### For more information please visit:

www.pestsmart.org.au/boosting-rabbit-biocontrol-rhdv-k5-national-release/



## Contents

Rabbits in Australia			
Defiligit Caticivituses			
Invasive Animals CRC rabbit biocontrol program	6		
The RHD Boost project	8		
·			
Get involved	11		
Get involved with monitoring using RabbitScan	15		
References and further information			
	History of rabbit biocontrol in Australia  Myxoma Virus (MYXV)  Rabbit Haemorrhagic Disease Virus (RHDV1)  Benign Caliciviruses  Invasive Animals CRC rabbit biocontrol program  The RHD Boost project  RHDV1 K5  RHDV1 Vaccine  Discovery of RHDV2 in Australia  Regulatory approval process for RHDV1 K5 and timeline  Get involved  Contact your neighbours Identify a group coordinator  Determine what type of site you want to be  Contact the project team  The selection process  Persons authorised to access RHDV1 K5 within each state & territory.  State and territory coordinators for RHDV1 K5 project  Get involved with monitoring using RabbitScan  Key take-home messages		



#### 1. Rabbits in Australia

Domestic rabbits were brought to Australia on the first fleet. The first wild populations were recorded in Tasmania, where they were numbered in the thousands on some estates by 1827. In 1859, Thomas Austin released 24 wild rabbits on his mainland property, near Geelong Victoria, for hunting purposes. By the 1920s rabbits had spread to all states and territories and their population was thought to be as high 10 billion.

The rate of spread of rabbits in Australia is believed to be the fastest of any colonising mammal anywhere in the world. Rabbits were able to rapidly colonise Australia for numerous reasons, but the use of a warren (protection from elements and predators), their ability to survive in a wide range of habitats and their high reproductive potential were impacting factors. Another reason rabbits were so successful was because there were few parasites and diseases to keep their numbers in check.


Rabbits are estimated to cause over \$200 million dollars in damage to Australian agriculture every year, and they are recognised as a potential threat to at least 304 native threatened species. As a consequence of the damage they cause, rabbits are managed wherever they



Rabbits around a water trough, South Australia 1938. Image: M W Mules

occur. Historically, this was achieved using exclusion fencing and conventional methods such as warren destruction, fumigation and poison baiting. However, broad-scale population level control was not possible until the introduction of two biocontrol agents — myxoma virus (MYXV) and rabbit haemorrhagic disease virus (RHDV).

The Invasive Animals CRC and its predecessor organisations have been successfully leading rabbit biocontrol research in collaboration with government and research agencies and industry partners since the early 1990s.



### 2. History of rabbit biocontrol in Australia

MYXV Myxoma virus

RHDV1 Rabbit haemorrhagic

disease virus

RHDV1 v351 Czech variant of RHDV1

used in Australia since

1995

RHDV1 K5 Korean variant of RHDV1



#### Myxoma Virus (MYXV)

The first field trials of MYXV were undertaken in South Australia's arid zone between 1938 and 1942. The virus killed many rabbits during this time, but it did not spread far. In 1950, the virus was released near Albury NSW, and was more successful. It spread rapidly and by 1954 was present throughout most of Australia's rabbit population, resulting in population declines in excess of 90%. Fleas and mosquitoes are known to be key contributors to its rate of spread the second time.

Within a few years rabbits began to develop resistance to MYXV and their populations began to recover. Today it is estimated that MYXV affects 20 - 40% of the rabbit population and MYXV is still considered to be an important part of integrated rabbit management programs.

## Rabbit Haemorrhagic Disease Virus (RHDV1)

RHDV1 was imported to Australia in 1991 to determine its suitability as an additional biocontrol agent for rabbits. RHDV1 causes rabbit haemorrhagic disease (RHD), which is an acute and highly contagious disease that affects only wild and domestic European rabbits (*Oryctolagus cuniculus*). There is no cure for RHD, but there is a vaccine.

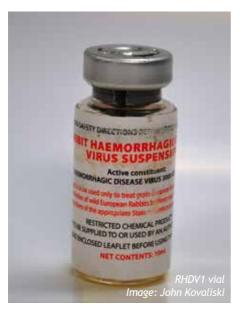
There are several strains and variants of RHDV1, but the one first used to control rabbits in Australia was the Czech 351 strain (RHDV1 v351). In 1995, quarantine trials of RHDV1 v351 began on Wardang Island, South Australia. The virus escaped from the island, likely by flies, and quickly spread across mainland Australia. RHDV1 v351 was officially released the following year and it drastically reduced rabbit populations, although it was



less effective in cooler, higher rainfall climates.

Initially, RHDV1 v351 was a suspension formulation that was injected into wild rabbits. In 2006, the use was extended for application on carrots and oats, and in 2015 a new lyophilised formulation (freeze dried) was registered for injection and bait use.

In the 13 years after its release, RHDV1 v351 resulted in nearly \$6 billion of savings associated with reduced rabbit populations and impacts to agriculture. Despite this, rabbit numbers are now increasing due to increasing resistance to RHDV1 v351.




#### **Benign Caliciviruses**

Benign or non-disease causing caliciviruses have been present in Australia since the introduction of the first wild rabbits 150 years ago. The benign Rabbit Calicivirus Australia 1 (RCV-A1) was isolated from wild rabbits in Australia in 2009. Varying levels of antibodies to benign caliciviruses have been found in Australian rabbits, although higher levels of antibodies are found in rabbits in higher rainfall areas.

Tests reveal that infection with RCV-A1 reduces the likelihood of death from RHDV1 v351. This explains why RHDV1 v351 was less effective in higher rainfall areas. Scientists are currently investigating the geographic distribution and genetic diversity of this benign strain, and have developed antibody tests to identify its presence in the field.

The cumulative economic benefits for agriculture alone from MYXV and RHDV over 60 years are estimated at \$70 billion.



### 3. Invasive Animals CRC rabbit biocontrol program


The Invasive Animals CRC (IA CRC) rabbit biocontrol program (2005-2017) is a strategic partnership between the Australian, state and territory governments (particularly NSW and SA), CSIRO, industry through Australian Wool Innovation and Meat and Livestock Australia, University of Adelaide, University of Canberra, University of Queensland, and Rabbit Free Australia. It aims to:

 Discover why RHDV has variable performance in cooler, wetter parts of Australia


- Evaluate, produce and select new RHDV strains to improve rabbit biocontrol effectiveness
- 3. Develop more efficient RHDV delivery systems
- 4. Improve understanding of rabbit genetic resistance and its implications for rabbit biocontrol
- 5. Assess the benefits of additional potential rabbit biocontrol agents.

More information at:
<a href="https://www.invasiveanimals.com/publications/corporate">www.invasiveanimals.com/publications/corporate</a>





in the mid-1990s, RHDV v351, has



## 4. The RHD Boost project

Observations of growing resistance to RHDV1 v351 resulted in the Invasive Animals Cooperative Research Centre (IA CRC) commissioning the RHD Boost project. The objective of the project was for Australian Governments and industry to work together to find a RHDV1 strain to improve rabbit biocontrol effectiveness in Australia. The search and evaluation led to a naturally occurring RHDV1 variant from Korea (RHDV1 K5) being selected for further testing.

#### RHDV1 K5

RHDV1 K5 is not a new virus; it is a Korean variant of RHDV1 and specific to the European rabbit (*Oryctolagus cuniculus*). The RHD Boost project also found that RHDV1 K5 is likely to work better than RHDV v351 in cool-wet regions of Australia.

Similar to RHDV v351, RHDV1 K5 is a lyophilised formulation that must be reconstituted in distilled water prior to use, and it will be used to either inject live rabbits, or be prepared as carrot or oat bait and fed to live rabbits. Infected rabbits will spread RHDV1 K5 to other rabbits by direct contact or indirectly through faeces and vectors such as insects.

It is unlikely that RHDV1 K5 will achieve the population reductions that RHDV v351



initially did, as it is not being released into a naïve population. Knockdowns are expected to be improved by anywhere from 0- 40%. It is important that RHDV1 K5 is used as part of an integrated multitechnique rabbit management program.

The intended use patterns of RHDV1 K5 are the same as those used for the existing product containing RHDV v351 (see *RAB001 Inoculation of rabbits with RHDV* and *RAB010 Bait delivery of RHDV* for details). In addition, RHDV1 K5 will be a Restricted Chemical Product (RCP) so its supply will be restricted in accordance with State and Territory legislation (see *Persons authorised to access RHDV1 K5 within each state and territory* on page 13).



#### **RHDV1 Vaccine**

Because RHDV1 K5 and RHDV1 v351 are variants of the same virus (RHDV1), the same vaccine (Cylap®) can be used to protect rabbits from both strains. To further demonstrate this, the NSW Department of Primary Industries implemented a pilot study through the Invasive Animals CRC to determine the suitability of Cylap® to protect domestic and production rabbits from RHDV1 K5.

The experiment compared the mortality of a small number of vaccinated and unvaccinated rabbits that were infected with a high dose of RHDV1 K5. All of the rabbits that were vaccinated with Cylap® survived the infection and none of the unvaccinated rabbits survived. Hence, the experiment indicates that the currently registered vaccine will protect pet rabbits against disease from RHDV1 K5.

The Australian Veterinary Association recommends vaccinating rabbits against RHDV1 K5 and RHDV1 v351 at 10-12 weeks of age, followed by an annual booster and health check. Occasionally, in the face of an outbreak, rabbits may be vaccinated earlier than 10 weeks of age in which case a booster is recommended 4 weeks later.

The vaccine to protect pet and farmed rabbits is available from your local veterinarian.



#### Discovery of RHDV2 in Australia

Recently, a new virus has been found in wild rabbits in NSW, ACT, VIC and SA. This virus is referred to as RHDV2 because while the mode of death is the same as RHDV1 (RHDV1 K5 and RHDV v351), they are two separate viruses. RHDV2 can cause death in young kittens (3-4 weeks) and the currently available vaccine (Cylap®) is not fully protective against disease from RHDV2.

RHDV2 has also been reported to infect certain sub-species of hares, but not the European brown hare (the only species of hare found in Australia).

If the RHDV2 present in Australia is highly virulent, it could benefit rabbit control as it may overcome immunity to field strains of RHDV1 v351. However, if it out-competes the existing strains and replaces them but has lower virulence, leading to increased survival of rabbits



during virus outbreaks, it could lessen the impact of current and future biocontrol initiatives using RHDV1 in Australia.

The ability to overcome immunity to field strains also means that RHDV2 may be able to overcome vaccination. Preliminary studies from Europe show that the commercially available vaccine at least partially protects against RHDV2, and protection is increased if regular boosters are applied. A revised vaccination protocol to improve protection of rabbits against RHDV2 is available from your veterinarian.

Notwithstanding, it is recommended that the proposed release of RDHV K5 should go ahead and the sampling program around its release should be taken as an opportunity to determine the distribution and potential impact of RHDV2.

## Regulatory approval process for RHDV1 K5 and timeline

The registration and release of RHDV1 K5 requires both national, state and territory approvals. Below is the current state of affairs as of April 2016:

 Commonwealth Quarantine Act 1908 -Release from Quarantine was approved in July 2014 by the Commonwealth Department of Agriculture and Water Resources.

- Commonwealth Biological Control Act 1984 - In March 2016, Amendments were passed to the Act to clarify the definition of an organism to be consistent with the original intent of the Act.
- Commonwealth The Environment Protection and Biodiversity Conservation Act 1999 (the EPBC Act) - Application was submitted in July 2015 and is currently under consideration by the Commonwealth Department of the Environment.
- Commonwealth Agricultural and Veterinary Chemicals Act 1994 and other associated Acts - In April 2016, the proposed registration of RHDV1 K5 as a Restricted Chemical Product (subject to the favourable review of additional information - APVMA s159 and public consultation).

Once all these approval processes are signed off, the release, when it occurs, will be coordinated by operational leads in each state and territory with oversight by the Invasive Plants and Animals Committee.

To keep up to date on the progress of these approval processes please sign up to our monthly RHD Boost update at: <a href="https://www.pestsmart.org.au/subscribe/">www.pestsmart.org.au/subscribe/</a>. Be sure to click on RHD Boost updates when signing up online.



#### 5. Get involved

The Invasive Animals CRC and partners are urging landholders, farmers, community groups and councils across the country to express their interest to participate in the final stages of the research to support the release of RHDV1 K5. If you would like to be involved as a monitoring site, then please follow these steps:

#### Contact your neighbours

The project team is looking for groups of landholders to be involved in the release, therefore if you want to be involved you should contact you neighbours to confirm they would like to be involved too. You can use existing groups for this such as your local Landcare group or other Natural Resource Management group.

It is important to note that different states and territories may have different regulations around the handling and release of the virus; you will need to make sure your group contains the appropriate authorised person (see *Persons authorised to access RHDV1 K5 within each state and territory*, page 11).

#### Identify a group coordinator

Identify someone in the group that will be the point of call within the project team and who will be responsible for collating group data and samples.

## Determine what type of site you want to be

There are two types of sites: Release sites and Broad-scale sites.

Broad-scale sites: undertake a threenight spotlight count with a vehicle using standard methods. The transect must be a minimum of 1km and cover at least 25% of the site where the release is to take place (such as the paddock). Samples also need to be taken from 20 shot rabbits prior to release. Information on what and how to collect will provided after sites are selected.

Release sites: must undertake some form of assessment of their rabbit population prior to release (eg spotlight count or dung count). Shot samples are not required and there are no minimum site requirements.





#### Contact the project team

Once your group has been confirmed and the site types determined, the group coordinator should register your interest with the project team by completing the online expression of interest form at:

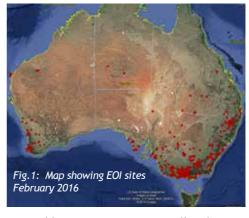
<u>www.pestsmart.org.au/get-involved-as-a-monitoring-site/</u>

## Expressions of interest close May 31st 2016

#### The selection process

Sites will be selected strategically in consultation with rabbit experts from each state. Due to a cap on the number of free vials that are available, priority will be given to sites that are known to be rabbit prone, are not within 50km of another release site and are placed to ensure maximum coverage of areas where rabbits are distributed. Ideally, monitoring sites will be selected from various rabbit affected locations around Australia to enhance spatial replication and ensure its effectiveness in various habitats and climates. Sites will be selected mid 2016 and the project team will be in contact with all EOI applicants to advise them of the outcome in July 2016.

So far, the team has received expressions of interest from numerous locations around Australia (Fig. 1). If you are located



in a rabbit prone area, especially where we have received limited expressions of interest; please feel free to get involved via the aforementioned processes.

#### Manufacture and distribution

RHDV1 K5 will be manufactured at the Elizabeth Macarthur Agricultural Institute (EMAI), which is the NSW Department of Primary Industries (NSW DPI) Centre of Excellence for Animal and Plant Health.

RHDV1 K5 will be delivered to the authorized officers, in each state where monitoring sites are established, after the registration and release of RHDV1 K5 has been approved by the APVMA and a release date has been confirmed. Further information on distribution and release will be provided through the RHD-Boost newsletter and on the PestSmart site:


www.pestsmart.org.au/boosting-rabbit-biocontrol-rhdv-k5-national-release/



#### Persons authorised to access RHDV1 K5 within each state & territory

For the purposes of supply and use of product RHDV1 K5, an 'authorised person' is defined as follows for each State/Territory:

New South Wales	Persons who have undergone appropriate training and been approved as Authorised Control Officers (ACO's) by the Department of Primary Industries.			
Queensland	Authorised officers of the Department of Agriculture and fisheries and Local Government.			
Victoria	In fee-for-service situations, authorised users include those holding a Commercial Operators Licence with vermin destroyers endorsement or Pest Control Licences authorising the use of pesticides formulated for the control of pest animals. Authorised users for aerial application are those holding a Pilot (Chemical Rating) Licence. In other situations, the use of RHDV is not restricted, meaning it may be used and supplied to any person within Victoria.			
South Australia	<ol> <li>Authorised officers under the Natural Resource Management Act (2004) who:</li> <li>Have successfully completed the Vertebrate Pest Management Course,</li> <li>Are suitable qualified officers of the Department of Environment, Water and Natural Resources or Biosecurity SA.</li> </ol>			
Tasmania	Officers of the Department of Primary Industries, Water and Environment, and persons who hold an Agricultural Spraying Permit issued under the Tasmanian Agricultural and Veterinary Chemicals (Control of Use) Act 1995.			
Western Australia	Persons, Licenced Pest Management Technicians, officers of the Department of Agriculture and Food and Department of Parks and Wildlife who have undergone appropriate training offered by the Department of Agriculture and Food and are licenced by Department of Health under the Health Pesticides Regulations.			
Northern Territory	An authorised person appointed by the NT Chemical Coordinator under the Agricultural and Veterinary Chemicals (Control of Use) Act.			
Australian Capital Territory	Authorised ACT Government Officers who have completed appropriate training as determined by the ACT Environment Protection Authority.			



### State and territory coordinators for RHDV1 K5 project

State / Territory	Name	Organisation	Email
NSW	Quentin Hart	NSW DPI	quentin.hart@dpi.nsw.gov.au
QLD	Peter Elsworth	QLD DAF	Peter.Elsworth@daf.qld.gov.au
Victoria	John Matthews	DEDJTR	john.matthews@ecodev.vic.gov.au
SA	Greg Mutze	PIRSA	Greg.Mutze@sa.gov.au
Tasmania	Michael Askey-Doran	DPIPWE	michael.askey-doran@dpipwe.tas.gov.au
WA	Susan Campbell	DAF	susan.campbell@agric.wa.gov.au
NT	Peter Saville	DPIF	Peter.Saville@nt.gov.au
ACT	Oliver Orgill	ACT TMS	oliver.orgill@act.gov.au





### 6. Get involved with monitoring using RabbitScan

You can get involved in monitoring rabbit activity using RabbitScan, a web-mapping program and App for landholders to record rabbit activity in their local area. This can be used to help decide where to do control, and coordinate control with neighbours. Rabbit counts can be mapped in RabbitScan before and after the release of RHDV1 K5, and the program will also soon display a rabbit disease outbreak map to show where rabbit biocontrol viruses are active.

- Record sightings, warrens, heaps, impacts, and control activities (such as baiting or warren ripping).
- · Join or create a landholder group online to keep your members informed about current rabbit problems, and work together.

- Receive updates about rabbit activity and local control programs.
- Use data recorded in your region to help decide where to undertake rabbit control. RabbitScan also contains many resources and links to many groups.
- You can also download the Apps onto vour smartphone or tablet and use offline when no data connection is available.


Visit www.rabbitscan.org.au to download the FeralScan Pest Mapping Mobile App for iOS or Android











## 7. Key take-home messages

- Rabbits are estimated to cost over \$200
  million in lost agricultural production
  every year. They compete with grazing
  stock for food, contribute to soil
  erosion and destabilise the structural
  integrity of the land potentially leading
  to injury of livestock.
- 2. Rabbits are linked to the decline of native animals and plant species throughout their range. It is suggested that rabbits impact on 304 threatened species in Australia.
- RHDV1 K5 is a variant of rabbit haemorrhagic disease virus (RHDV1) that causes a fatal haemorrhagic disease in the European rabbit (Oryctolagus cuniculus). Importantly, it is specific to the European rabbit.
- 4. RHDV1 K5 is spread by insect vectors, such as bushflies and blowflies. Direct contact between a rabbit and a rabbit carcass with RHDV1 K5 is also an avenue of spread. Animals that prey on rabbit carcasses such as foxes, dogs and cats may also excrete the virus in their faeces.
- 5. No variant of RHDV1 (including RHDV1 K5) has ever been found to cause infection in any other animal except the European rabbit (*Oryctolagus cuniculus*). Even predatory animals that eat rabbits that have died from RHDV1 do not develop an infection.



- 6. RHDV1 K5 is expected to work in all areas, but the greatest benefits are expected to occur in the coolwet regions where RHDV1 v351 was less effective. An endemic benign calicivirus occurs in these locations and temporarily protects rabbits from RHDV1 v351.
- 7. While it's difficult to predict exact knockdown figures, we expect that there will be improved knockdown in areas where RHDV1 v351 is less effective. Knockdowns could be improved anywhere from 0-40% depending on the location of the rabbit population and the number of susceptible animals within the population.
- 8. RHDV is one of the more humane methods of controlling wild rabbits. Rabbits basically end up with 'cold-like' symptoms. Post-infection, there may be a rise in body temperature



after 24 hours and the animal may exhibit signs of lethargy. In the majority of animals, no symptoms are observed. After the onset of fever, death occurs within 6-12 hours in 70-90% of cases. (see <u>Humaneness assessment: bait delivery of RHDV</u>). The overall welfare impact prior to death has been assessed as low using the relative humaneness model developed under the Australian Animal Welfare Strategy.

There is a vaccine that has been shown to be effective against disease from RHDV1 K5.

- Community assistance with the spread of RHDV1 K5 will help ensure that the virus reaches as many rabbit populations as possible and that the best possible knockdown is achieved.
- 11. RHDV1 K5 is not a silver bullet so the community must take advantage of its knockdowns by following up with conventional control tools to achieve sustainable long-term control.
- 12. Consider *RabbitScan* for your local area to map rabbit problem areas, and to help coordinate control after RHDV1 K5 to maximise the long-term benefits of the virus release.





#### 8. References and further information

Australian Government (2008). <u>Threat Abatement Plan for Competition and Land Degradation by Rabbits</u>. Department of the Environment, Water, Heritage and the Arts (DEWHA), Canberra.

Brown A. (2012) <u>Glovebox guide for managing rabbits</u>. PestSmart Toolkit Publication. Invasive Animals Cooperative Research Centre, Canberra.

Cooke B. (2012) <u>Planning landscape-scale rabbit control</u>. Pestsmart Toolkit Publication. Invasive Animals Cooperative Research Centre. Canberra.

Cooke B, McPhee S, and Hart Q (2008) Rabbits: a threat to conservation and natural resource management - how to rapidly assess a rabbit problem and take action. Bureau of Rural Science, Australia.



Cox TE, Strive T, Mutze G, West P and Saunders G (2013). *Benefits of Rabbit Biocontrol in Australia*. PestSmart Toolkit publication, Invasive Animals Cooperative Research Centre, Canberra, Australia.

Elsworth P, Cooke B, Kovaliski J, Sinclair R, Holmes E and Strive T. (2014) <u>Increased virulence of rabbit haemorrhagic disease virus associated with genetic resistance in wild Australian Rabbits</u>. Virology 464 - 465; 415 - 423.

Gong W, Sinden J, Braysher M and Jones R (2009). <u>The economic impacts of vertebrate pests in Australia</u>. Invasive Animals Cooperative Research Centre, Canberra, Australia

McLeod R (2004). <u>Counting the Cost:</u> <u>Impact of Invasive Animals in Australia,</u> <u>2004</u>. Cooperative Research Centre for Pest Animal Control, Canberra.

Mitchell B and Balogh S. (2007) <u>Monitoring Techniques for Vertebrate Pests: Rabbits</u>. Bureau of Rural Sciences, Canberra.

Sharp T. (2012) RAB001: Inoculation of rabbits with rabbit haemorrhagic disease. PestSmart Toolkit Publication. Invasive Animals Cooperative Research Centre. Canberra.

www.pestsmart.org.au/inoculation-ofrabbits-with-rhdv/



Sharp T. (2011) RAB010: Bait delivery of rabbit haemorrhagic disease (RHDV). PestSmart Toolkit Publication. Invasive Animals Cooperative Research Centre. Canberra.

www.pestsmart.org.au/bait-delivery-of-rhdv/

Williams K, Parer I, Coman B, Burley J and Braysher M (1995). <u>Managing Vertebrate Pests: Rabbits</u>. Bureau of Resource Sciences and CSIRO Division of Wildlife and Ecology. Australian Government Publishing Service, Canberra.

#### **PestSmart Factsheets**

PestSmart Factsheet RABFS1: European Rabbit (Oryctolagus cuniculus). Invasive Animals CRC (2011).

www.pestsmart.org.au/pestsmartfactsheet-european-rabbit/

PestSmart Factsheet RABFS3: Economic and environmental impacts of rabbits in Australia. Invasive Animals CRC (2012).

www.pestsmart.org.au/pestsmartfactsheet-economic-and-environmentalimpacts-of-rabbits-in-australia/

PestSmart Factsheet RABFS5: RHD Boost - Enhancing RHDV effectiveness. Invasive Animals CRC (2012).

www.pestsmart.org.au/pestsmart-rhdboost/ PestSmart Factsheet RABFS9: The arrival of RHDV-2 in Australia and implications for current rabbit biocontrol initiatives. Invasive Animals CRC (2015).

www.pestsmart.org.au/the-arrival-of-rhdv2-in-australia-and-implications-for-current-rabbit-biocontrol-initiatives/

PestSmart Factsheet RABFS10: Rabbit biocontrol in Australia: key facts. Invasive Animals CRC (2015).

<u>www.pestsmart.org.au/rabbit-</u> <u>biocontrol-in-australia-key-facts/</u>

#### **Weblinks**

Visit the *PestSmart Toolkit for Rabbits* to access this document and listed references online.

www.pestsmart.org.au/pest-animalspecies/european-rabbit/

Boosting rabbit biocontrol: RHDV K5 national release

<u>www.pestsmart.org.au/boosting-rabbit-biocontrol-rhdv-k5-national-release/</u>

Register with RabbitScan www.feralscan.org.au/rabbitscan

Subscribe to our mailing list to receive updates

www.pestsmart.org.au/subscribe/

